Office of Educational Quality and Accountability 840 Research Parkway, Suite 455, Oklahoma City, OK, 73104 (405) 522-5399 Fax: (405) 525

Web: http://www.EdProfiles.info

WEATHERFORD HIGH SCHOOL (9-12)

WEATHERFORD PUBLIC SCHOOLS

1500 North Washington Street, Weatherford, OK 73096 Telephone: (580) 772-3385

20-1026-705

Community Characteristics

conomic Data	<u>School</u>	<u>District</u>	State Average
Ethnic Makeup Based upon Fall Enrollment:			
Caucasian	73%	73%	599
Black	1%	1%	99
Asian	2%	1%	29
Hispanic	17%	19%	169
Native American	6%	6%	159
Average Property Valuation per Student (12/2015)		\$43,702	\$47,32
Students Eligible for Free/Reduced Lunch	41%	50%	61
ensus Data (American Community Survey 2010-2014 5-Year Estimates Unless O	therwise Noted)		
District Population		14,001	7,38
Poverty Rate		20%	179
Unemployment Rate		5%	7'
Average Household Income		\$59,018	\$62,87
Single-Parent Families		30%	349
Highest Educational Level for Adults Age 25+			
College Degree		36%	249
H.S. Diploma w/o College Degree		55%	639
Less than 12th Grade Education		9%	139
ation, Motivation & Parental Support			
KG-3rd Graders Receiving Reading Remediation		31%	39
Average Number of Days Absent per Student	7.8	7.9	9
Mobility Rate (Incoming Students)	5%	7%	10
Suspension to Student Ratio: (Higher number is better.)			
There was 1 suspension (of 10 days or less) for every students	58.0	119.5	13
There was 1 suspension (of more than 10 days) for every students	261.0	1,135.5	155
Parents Attending Parent/Teacher Conference	36%	76%	74
Patrons' Volunteer Hours per Student	0.9	1.5	3
1 attons volunteer flours per Student			
le Offenders & Offenses (Office of Juvenile Affairs)*			
		84.1	108
le Offenders & Offenses (Office of Juvenile Affairs)*		84.1 1.6	108 2

^{*}These statistics are provided as another indicator of the environment in which schools must operate. In most cases the offenses were not committed at school.

Classi

2014-15 School Educational Process


sroom & Administration Characteristics		District Total	High School
	School	(All Schools)	State Average
Fall Enrollment	522	2,271	374
Students as English Language Learners (ELL)	3.3%	6.5%	3.5%
Students in Special Education*	12.1%	11.4%	15.5%
Non-Special Ed. Teachers (FTE):			
Number of Teachers	30.9	124.0	20.9
Average Salary (w/ Fringe)	\$46,541	\$44,546	\$45,736
Teachers with Advanced Degree(s)	33.5%	34.6%	30.0%
Average Years of Experience	18.3	16.1	12.9
Special Education Teachers (FTE)*	2.8	8.7	2.7
Counselors (FTE)	2.0	6.0	1.2
Other Certified Professional Staff (FTE)	0.7	8.3	1.2
Administrators (FTE)	3.0	11.0	1.8

^{*}Each school has its own unique characteristics for special education programs. Please contact the school for program specific information.

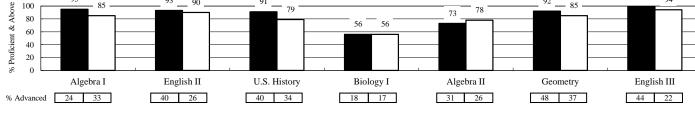
High School Curriculum (Units Offered in Selected Subject Areas)

Language Arts	10.0	7.8
Science	8.0	6.1
Math	8.0	6.5
Social Studies	7.0	5.4
Fine Arts	9.0	7.0
Languages (non-English)	4.0	2.5
Total	46.0	35.3

2014-15 Student Performance (Regular Education Students, Full Academic Year)



This School



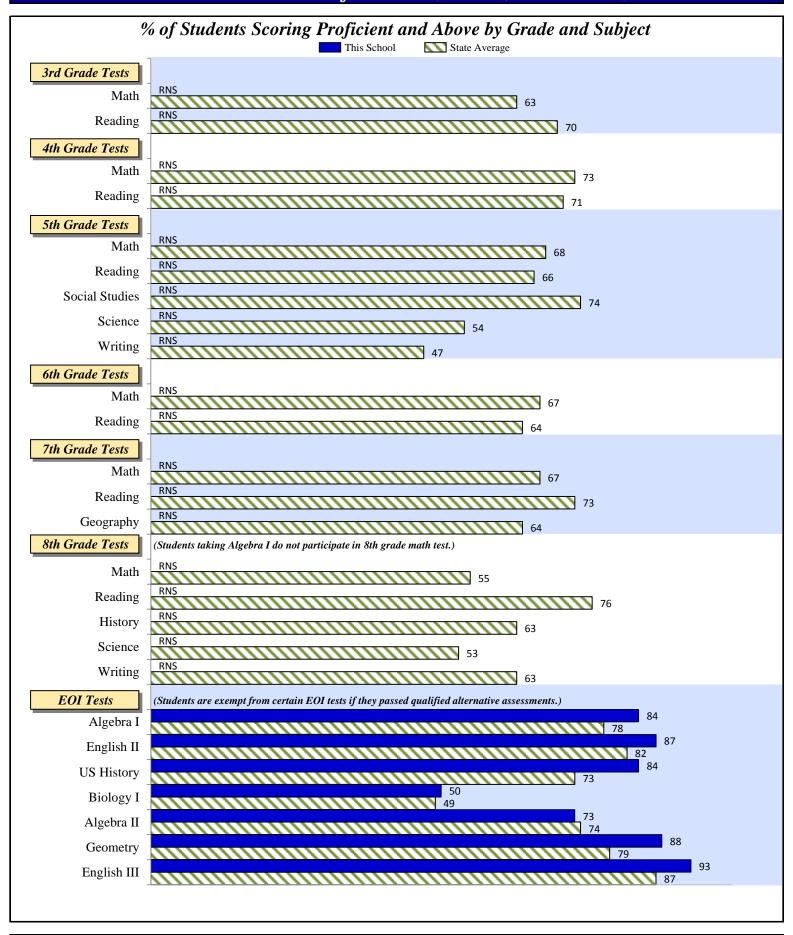
Additional High School Performance Measures

	This School	District	High School State Average
Senior Graduation Rate (2015 Seniors)	100.0%	100.0%	98.2%
4-Year Dropout Rate (Class of 2015)	2.6%	2.6%	7.8%
Average GPA of HS Seniors (2015 Seniors)	3.0	3.0	3.1
Career-Tech Occupationally-Specific Program Participation (2015 Seniors)	55.3%	55.3%	49.5%
Average ACT Score (Class of 2015)	22.1	22.1	20.7
HS Graduates Completing Regents' College-Bound Curriculum (2015 Seniors)	96.4%	96.4%	80.5%
Out-of-State College-Going Rate (2015 Seniors)	3.6%	3.6%	5.9%
Oklahoma College-Going Rate		New methodologies	
Oklahoma College Freshmen taking at least one remedial course		are under development.	
in Math, English, Science, or Reading		are under development.	
Oldebanes Callesa Freedom on with CDA 2.0 an Abana			

☐ State Average

Oklahoma College Freshmen with GPA 2.0 or Above

2014-15 Student Performance (All Students, Full Academic Year)



Test results cannot be shown if no students were tested (grade not offered), if test results were not available (no record found), or if circumstances require that results be protected by federal privacy laws.