

Clas.

2015 SCHOOL PROFILES

Office of Educational Quality and Accountability 840 Research Parkway, Suite 455, Oklahoma City, OK, 73104 (405) 522-5399 Fax: (405) 525

Fax: (405) 525-0373 Web: http://www.EdProfiles.info

IDA FREEMAN ELEMENTARY (EC-5)

EDMOND PUBLIC SCHOOLS

501 West Hurd Street, Edmond, OK 73003 Telephone: (405) 340-2965

55-I012-115

Community Characteristics

oeconomic Data	School	District	State Average
Ethnic Makeup Based upon Fall Enrollment:			
Caucasian	63%	73%	599
Black	12%	10%	99
Asian	3%	5%	2
Hispanic	19%	10%	16
Native American	3%	2%	15
Average Property Valuation per Student (12/2015)		\$74,594	\$47,32
Students Eligible for Free/Reduced Lunch	62%	27%	61
Census Data (American Community Survey 2010-2014 5-Year Estimates Unless O	therwise Noted)		
District Population		142,265	7,38
Poverty Rate		8%	17
Unemployment Rate		4%	7
Average Household Income		\$100,166	\$62,87
Single-Parent Families		20%	34
Highest Educational Level for Adults Age 25+			
College Degree		51%	24
H.S. Diploma w/o College Degree		45%	63
Less than 12th Grade Education		4%	13
uration, Motivation & Parental Support			
KG-3rd graders receiving reading remediation	37%	22%	39
Average Number of Days Absent per Student	9.1	8.9	9
Mobility Rate (Incoming Students)	3%	13%	10
Suspension to Student Ratio: (Higher number is better.)			
There was 1 suspension (of 10 days or less) for every students	61.6	37.5	13
There was 1 suspension (of more than 10 days) for every students	None	202.8	155
Parents Attending Parent/Teacher Conference	90%	77%	74
Patrons' Volunteer Hours per Student	2.0	3.2	3
nile Offenders & Offenses (Office of Juvenile Affairs)*			
One out of every students was charged. (<i>Higher number is better.</i>)		560.0	108
Of those charged, each averaged offense(s).		2.6	2
Of those charged, were alleged gang members.		2	0
*These statistics are provided as another indicator of the environment in which s	chools must operate In	most cases the offenses w	are not committe

*These statistics are provided as another indicator of the environment in which schools must operate. In most cases the offenses were not committed at school.

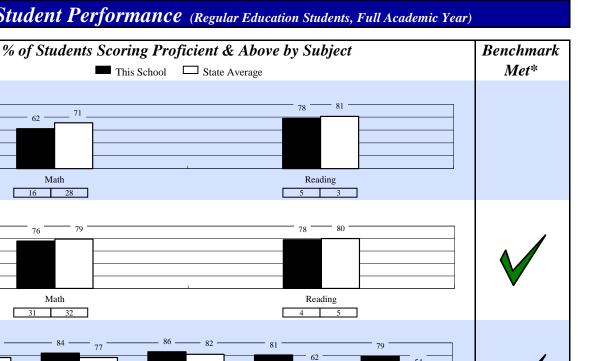
2014-2015 School Educational Process

sroom & Administration Characteristics		District Total	ES/MS/JHS
stoom & Hummissi allon Characteristics	School	(All Schools)	State Average
Fall Enrollment	493	23,522	387
Students as English Language Learners (ELL)	8.9%	4.4%	8.6%
Students in Special Education*	8.7%	11.0%	15.3%
Non-Special Ed. Teachers (FTE):			
Number of Teachers	27.3	1,111.0	21.3
Average Salary (w/ Fringe)	\$46,747	\$46,982	\$44,307
Teachers with Advanced Degree(s)	26.0%	26.3%	22.2%
Average Years of Experience	12.6	11.5	11.9
Special Education Teachers (FTE)*	3.0	147.4	2.4
Counselors (FTE)	1.0	55.0	0.8
Other Certified Professional Staff (FTE)	2.5	111.5	1.8
Administrators (FTE)	2.5	91.2	1.3

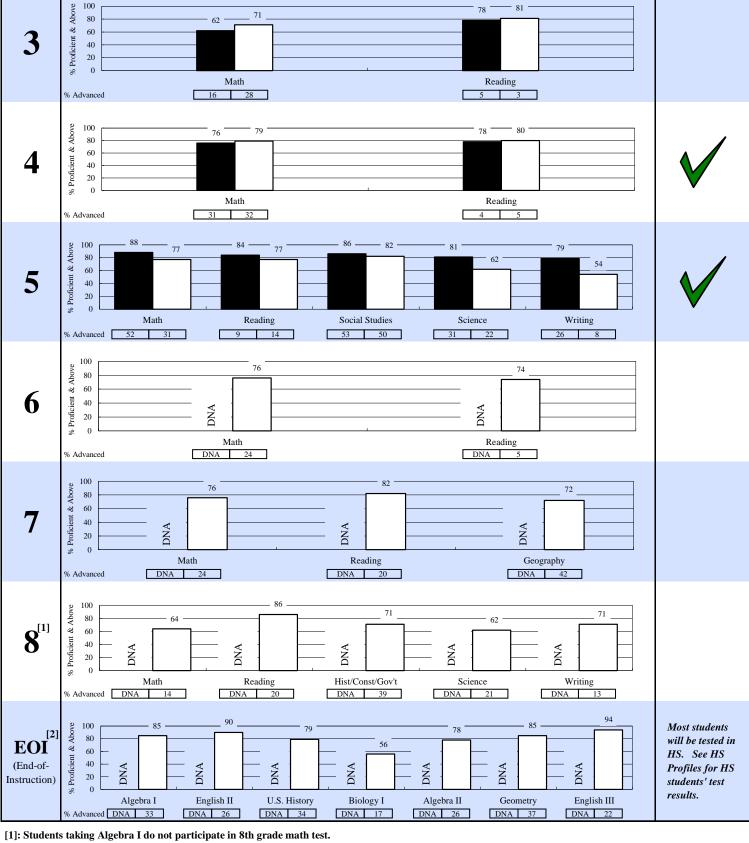
*Each school has its own unique characteristics for special education programs. Please contact the school for program specific information.

◆ Symbols Used on this Report ◆					
DNA = Data Not Available	RM = Revised Methodology	FTE = Full Time Equivalent	** = Data Protected by Privacy Laws		
NA = Not Applicable	ADM = Average Daily Membersh	ip (Average Enrollment)	FTR = School/District Failed to Respond with Useable Data		

Grade



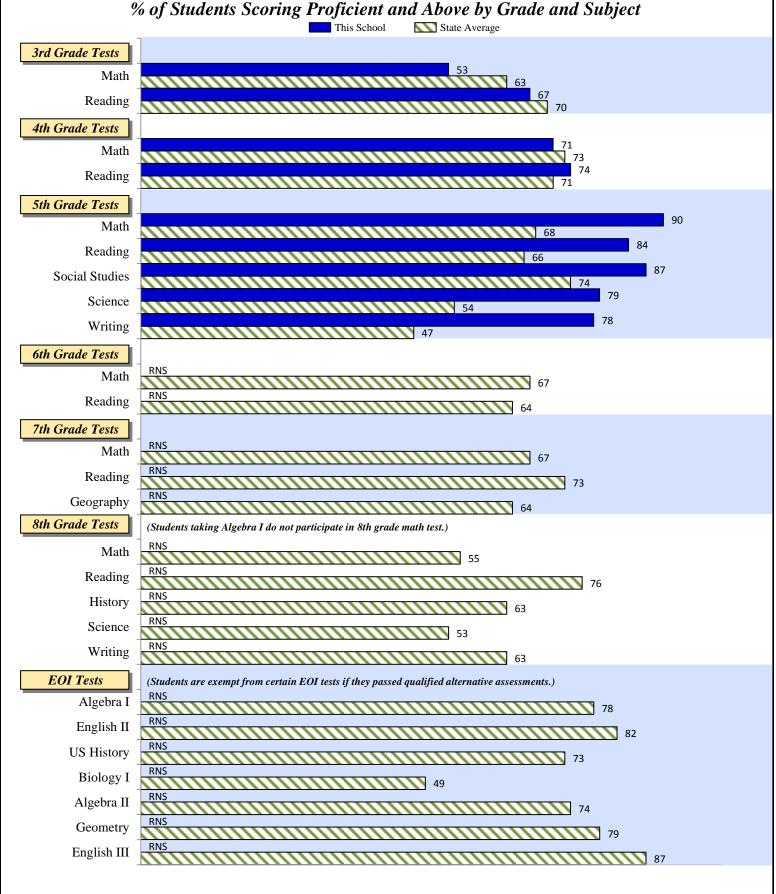
2014-15 Student Performance (Regular Education Students, Full Academic Year)



[2]: Students are exempt from certain EOI tests if they passed qualified alternative assessments.

◆ Performance Benchmark Symbols (Test results must be available for every subject.) ◆ ✓ (The 'Basic-70' Benchmark) = at least 70% of students scoring "Proficient & Above" in all subjects. 🔆 (The 'Advanced-25' Benchmark) = meet the Basic-70 benchmark plus at least 25% of students scoring "Advanced" in all subjects.





♦ Results Not Shown (RNS) for This School

Test results cannot be shown if no students were tested (grade not offered), if test results were not available (no record found), or if circumstances require that results be protected by federal privacy laws.