Office of Educational Quality and Accountability 840 Research Parkway, Suite 455, Oklahoma City, OK, 73104 (405) 522-5399 Fax: (405) 525-0373

Web: http://www.EdProfiles.info

ELGIN MIDDLE SCHOOL (5-8)

ELGIN PUBLIC SCHOOLS

Post Office Box 369, Elgin, OK 73538 Telephone: (580) 492-3655

16-I016-505

Community Characteristics

Community Group

About this District:

ELGIN

Square Miles Covered by District: 123 Number of School Sites in District: 3

Telephone: (580) 492-3663

PO Box 369

Elgin, OK 73538-0369



County: COMANCHE

Student Demographics Ethnic & Gender Makeup Based upon Fall Enrollment:	School	<u>District</u>	Community Group Average	State Average
Caucasian	60.0%	60.0%	60.1%	48.5%
Black	3.1%	3.2%	2.4%	8.5%
Asian	1.0%	1.5%	1.7%	2.4%
Hispanic	15.6%	15.2%	11.1%	17.7%
Native American	11.5%	10.8%	14.7%	13.1%
Two or More Races	8.8%	9.3%	10.0%	9.8%
Female	48.9%	49.5%	48.5%	48.7%
Male	51.1%	50.5%	51.5%	51.3%
Bilingual Students	1.5%	2.2%	5.9%	12.7%
Economically Disadvantaged Students	41.0%	39.6%	45.1%	60.2%
Average Property Valuation per Student	DNS	\$32,898	\$51,777	\$55,097

U.S. Census Data (American Community Survey 2014-2018 5-Year Estimate)

District Population	8,765	14,548	7,653
% of Population under 18	28.2%	25.6%	24.5%
% of Children under 18 Living in Married-Couple Household	83.7%	71.1%	65.4%
Average Household Income	\$108,868	\$75,548	\$70,262
Median Household Income	\$83,976	DNS	\$51,424
% of Population below Poverty	6.5%	11.7%	16.0%
Unemployment Rate	5.8%	4.6%	5.3%
Highest Educational Level for Adults Age 25+			
Without H.S. Diploma	8.5%	9.2%	12.2%
H.S. Diploma Only	29.4%	32.9%	31.3%
Some College Education but No Degree	20.9%	24.6%	23.6%
Associate's Degree	8.1%	8.5%	7.7%
Bachelor's Degree and Above	33.0%	24.8%	25.2%

Preparation, Motivation & Parental Support

KG-3rd Graders Receiving Reading Remediation	DNS	24.9%	34.8%	39.2%
Average Number of Days Absent per Student (based on 175 school days)	10.2	10.3	10.0	10.0
Mobility Rate (Incoming Students)	1.2%	5.4%	6.1%	10.1%
Student Suspension Ratio: (Higher number is better.)				
There was 1 suspension (of 10 days or less) for every students.	356.0	111.6	19.5	14.9
There was 1 suspension (of more than 10 days) for every students.	356.0	167.4	128.3	194.5
Parents Attending Parent/Teacher Conference	75%	73%	70%	73%
Patrons' Volunteer Hours per Student	0.5	2.2	2.8	2.7

ELGIN - ELGIN MIDDLE SCHOOL 16-I016-505

2018-19 School Educational Process

Classroom & Administration Characteristics	0.11		District	~	Community		tata A
	School		<u>District</u>	Gr	oup Average	<u>S</u>	tate Aver
Fall Enrollment	712		2,344		2,789		1,29
Average Enrollment throughout the Year (ADM)	713		2,346		2,778		1,28
% of Students Eligible for Free/Reduced Lunch	38.5%		36.9%		43.1%		62.89
% of Students Identified as Gifted/Talented	24.2%		21.3%		12.6%		13.69
% of Students as English Language Learners (ELL)	0.4%		1.2%		3.7%		8.29
% of Students in Special Education	13.8%		12.7%		14.7%		16.19
Non-Special Ed. Teachers (Based on Full Time Equivalent, FTE):							
Number of Teachers	35.7		121.3		144.6		70
Average Salary (w/ Fringe)	\$48,854		\$48,796		\$51,069		\$51,99
% of Teachers with Advanced Degree(s)	22.2%		27.6%		21.8%		25.1
Average Years of Experience	12.5		12.0		12.6		12
Special Education Teachers (FTE)	4.9		11.8		18.2		8
Counselors (FTE)	1.0		4.0		6.9		3
Other Certified Professional Staff (FTE)	0.1		7.0		13.0		6
Administrators (FTE)	2.0		10.0		14.3		7
eachers per Administrator	20.3		13.3		11.4		11
Average Salary (w/ Fringe) per Administrative FTE	\$74,833		\$74,392		\$84,533		\$87,0
gh School Curriculum (Only for HS with 12th Grade)							
of Juniors & Seniors Taking Career-Tech Offered Courses	DNS		40.8%		45.1%		47.8
of HS Graduates Completing Regents' College-Bound Curriculum	DNS		98.7%		80.2%		82.8
verage HS Course Offerings by Site							
Non-electives:							
Fine Arts	DNS		10.0		11.7		8
Science	DNS		8.0		8.6		ϵ
Mathematics	DNS		5.0		7.3		5
Computer Education	DNS		1.0		2.1		2
Social Studies	DNS		10.0		9.4		ϵ
English Language Arts (ELA)	DNS		7.0		6.3		5
World Languages	DNS		4.0		3.8		2
Electives	DNS		24.0		23.5		17
Total Number of Courses Offered	DNS		69.0		72.7		5.
urces of District Revenues (All Funds)							
pistrict			33.5%		43.5%		39.4
County			1.8%		2.8%		2.5
tate Dedicated			6.1%		7.3%		7.1
tate Appropriated			44.9%		38.6%		40.4
ederal			13.7%		7.8%		10.6
stimated % of Bonding Capacity Utilized (Estimate of Needs)			62.8%		53.1%		63.7
strict Expenditures (Bond Funds Excluded)							
		District Community Group		Sta	te.		
		%	\$/ADM	%	\$/ADM	%	\$/AD
nstruction	_	52.1%	\$4,552	55.0%	\$4,449	54.6%	\$4,8
Instructional Support		2.9%	\$256	3.3%	\$263	3.8%	\$3
						J.U/U	

Instructional Support 2.9% \$256 3.3% \$263 3.8% \$335 5.7% \$497 7.0% \$568 7.2% \$636 Student Support 4.2% \$369 \$493 5.8% \$512 School Administration 6.1% District Administration 1.9% \$163 2.5% \$202 2.8% \$251 \$2,259 District Support 25.9% 18.0% \$1,451 17.2% \$1,530 Other 7.3% \$637 8.1% \$656 8.6% \$766 \$8,734 \$8,082 \$8,877

Data Not Shown (DNS)

Debt Service in Addition to Above

\$1,125

\$1,084

\$1,072

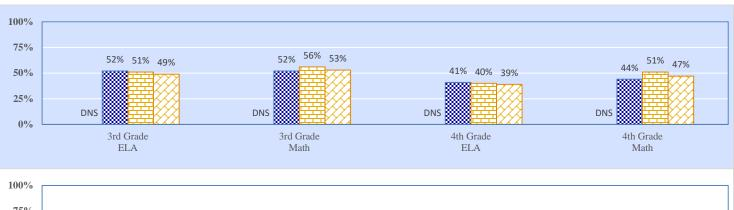
ELGIN - ELGIN MIDDLE SCHOOL 16-I016-505

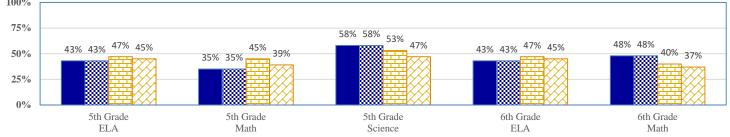
2018-19 Student Performance (Regular Education Students, Full Academic Year at This Site)

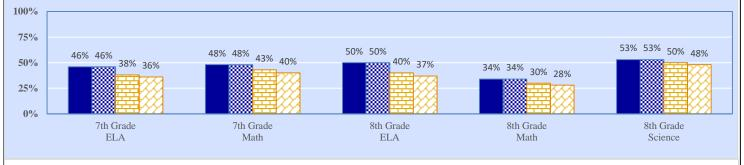


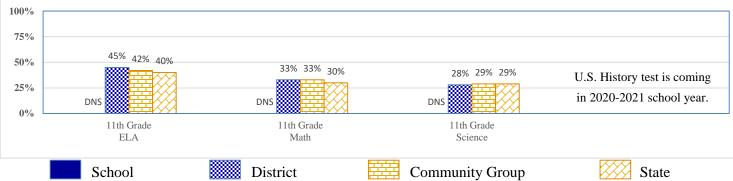
The state of Oklahoma adopted much higher performance standards in 2017. The test results are therefore not comparable to those from previous years.

% of Students Scoring Proficient and Above by Grade and Subject









Data Not Shown (DNS)

Possible Reasons: (1) Not Applicable (2) Data Protected by Privacy Laws

(3) No Valid Data to Complete Calculation

ELGIN - ELGIN MIDDLE SCHOOL 16-1016-505

2018-19 Student Performance (All Students)

