# Office of Educational Quality and Accountability 840 Research Parkway, Suite 455, Oklahoma City, OK, 73104 (405) 522-5399 Fax: (405) 525-0373

Web: http://www.EdProfiles.info

## CALVIN ELEMENTARY (EC-8)

#### CALVIN PUBLIC SCHOOLS

P.O. BOX 127, Calvin, OK 74531 Telephone: (405) 645-2411

32-1048-105

## **Community Characteristics**

### **Community Group**

#### **About this District:**

CALVIN Square Miles Covered by District: 155 Number of School Sites in District: 2

Telephone: (405) 645-2411 Post Office Box 127 Calvin, OK 74531-0127



**County: HUGHES** 

Student Demographics  Ethnic & Gender Makeup Based upon Fall Enrollment:	School	<u>District</u>	Community Group Average	State Average
Caucasian	61.5%	57.9%	47.9%	48.5%
Black	3.1%	2.2%	1.8%	8.5%
Asian	0.0%	0.0%	0.4%	2.4%
Hispanic	6.2%	6.2%	8.0%	17.7%
Native American	23.1%	27.0%	32.5%	13.1%
Two or More Races	6.2%	6.7%	9.2%	9.8%
Female	43.8%	41.0%	48.9%	48.7%
Male	56.2%	59.0%	51.1%	51.3%
Bilingual Students	0.0%	0.0%	4.8%	12.7%
Economically Disadvantaged Students	85.4%	83.1%	77.0%	60.2%
Average Property Valuation per Student	DNS	\$162,578	\$78,061	\$55,097

#### U.S. Census Data (American Community Survey 2014-2018 5-Year Estimate)

District Population	1,287	1,032	7,653
% of Population under 18	31.3%	23.7%	24.5%
% of Children under 18 Living in Married-Couple Household	74.4%	71.1%	65.4%
Average Household Income	\$58,929	\$58,663	\$70,262
Median Household Income	\$38,952	DNS	\$51,424
% of Population below Poverty	19.4%	17.2%	16.0%
Unemployment Rate	7.4%	6.1%	5.3%
Highest Educational Level for Adults Age 25+			
Without H.S. Diploma	13.6%	15.1%	12.2%
H.S. Diploma Only	36.5%	40.9%	31.3%
Some College Education but No Degree	21.3%	21.4%	23.6%
Associate's Degree	9.2%	7.5%	7.7%
Bachelor's Degree and Above	19.4%	15.1%	25.2%

#### Preparation, Motivation & Parental Support

KG-3rd Graders Receiving Reading Remediation	59.1%	59.1%	41.3%	39.2%
Average Number of Days Absent per Student (based on 175 school days)	12.3	12.4	9.9	10.0
Mobility Rate (Incoming Students)	7.8%	8.0%	11.9%	10.1%
Student Suspension Ratio: (Higher number is better.)				
There was 1 suspension (of 10 days or less) for every students.	13.0	12.7	22.9	14.9
There was 1 suspension (of more than 10 days) for every students.	None	None	399.2	194.5
Parents Attending Parent/Teacher Conference	90%	83%	70%	73%
Patrons' Volunteer Hours per Student	0.6	0.7	3.2	2.7

CALVIN - CALVIN ELEMENTARY 32-I048-105

## 2018-19 School Educational Process

	<u>District</u>	Group Average	State Averag
130	178	153	1,298
121	169	153	1,289
100.0%	100.0%	85.9%	62.8%
6.9%	10.7%	11.1%	13.6%
0.0%	0.0%	2.3%	8.2%
24.6%	28.1%	24.1%	16.1%
11.0	15.1	11.9	70.4
\$49,019	\$48,264	\$50,802	\$51,991
15.6%	21.7%	27.1%	25.1%
14.3	12.4	14.0	12.1
0.6	1.0	0.7	8.3
0.3	0.6	0.3	3.0
0.4	0.7	0.7	6.6
0.6	2.0	1.5	7.0
20.3	8.1	8.6	11.3
\$70,839	\$91,150	\$81,869	\$87,094
2110	01.070	65.6%	82.8%
DNS	1.0	2.6	8.2
			6.2
			5.4
			2.1
			6.9
DNS	4.0	4.2	5.2
			2.5
DNS	11.0	10.4	17.3
DNS	29.0	30.8	
	0.0% 24.6%  11.0 \$49,019 15.6% 14.3 0.6 0.3 0.4 0.6 20.3 \$70,839  DNS DNS DNS DNS DNS DNS DNS DNS DNS DN	0.0%     0.0%       24.6%     28.1%       11.0     15.1       \$49,019     \$48,264       15.6%     21.7%       14.3     12.4       0.6     1.0       0.3     0.6       0.4     0.7       0.6     2.0       20.3     8.1       \$70,839     \$91,150       DNS     61.5%       DNS     2.0       DNS     2.0       DNS     2.0       DNS     2.0       DNS     5.0       DNS     4.0       DNS     4.0       DNS     4.0       DNS     0.0	0.0%         0.0%         2.3%           24.6%         28.1%         24.1%           11.0         15.1         11.9           \$49,019         \$48,264         \$50,802           15.6%         21.7%         27.1%           14.3         12.4         14.0           0.6         1.0         0.7           0.3         0.6         0.3           0.4         0.7         0.7           0.6         2.0         1.5           20.3         8.1         8.6           \$70,839         \$91,150         \$81,869           DNS         95.7%         65.8%           DNS         61.5%         83.8%           DNS         2.0         3.6           DNS         2.0         3.6           DNS         2.0         1.0           DNS         2.0         1.0           DNS         5.0         5.0           DNS         5.0         5.0           DNS         4.0         4.2           DNS         4.0         4.2           DNS         4.0         0.5

	District		Community Group		State	
	%	\$/ADM	%	\$/ADM	%	\$/ADM
Instruction	48.4%	\$7,001	52.7%	\$6,500	54.6%	\$4,846
Instructional Support	2.4%	\$341	2.9%	\$354	3.8%	\$335
Student Support	5.4%	\$787	5.0%	\$620	7.2%	\$636
School Administration	3.9%	\$557	4.6%	\$569	5.8%	\$512
District Administration	7.4%	\$1,070	6.6%	\$811	2.8%	\$251
District Support	20.7%	\$2,998	17.9%	\$2,211	17.2%	\$1,530
Other	11.7%	\$1,696	10.4%	\$1,280	8.6%	\$766
Total		\$14,451		\$12,344		\$8,877
Debt Service in Addition to Above		\$0		\$447		\$1,084

#### Data Not Shown (DNS)

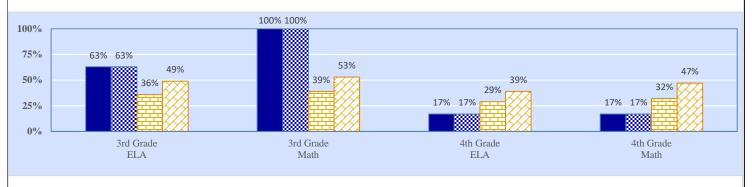
CALVIN - CALVIN ELEMENTARY 32-I048-105

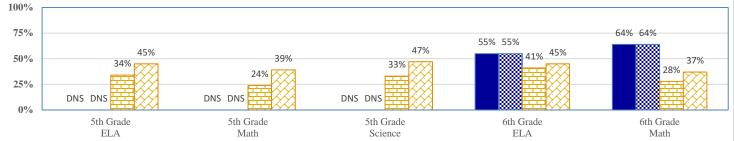
## 2018-19 Student Performance (Regular Education Students, Full Academic Year at This Site)

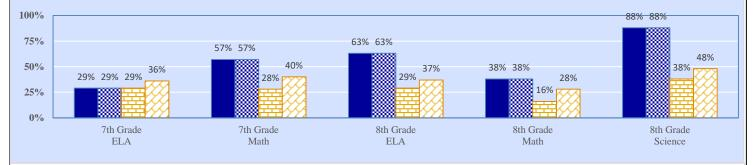


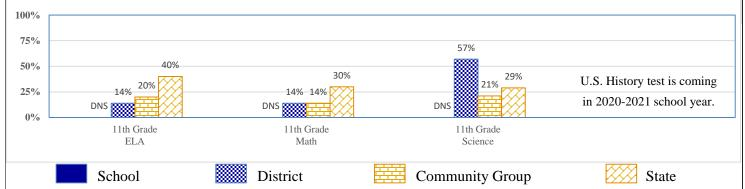
The state of Oklahoma adopted much higher performance standards in 2017. The test results are therefore not comparable to those from previous years.

## % of Students Scoring Proficient and Above by Grade and Subject









Data Not Shown (DNS)

Possible Reasons: (1) Not Applicable (2) Data Protected by Privacy Laws

(3) No Valid Data to Complete Calculation

CALVIN - CALVIN ELEMENTARY 32-I048-105

## 2018-19 Student Performance (All Students)

