Office of Educational Quality and Accountability 840 Research Parkway, Suite 455, Oklahoma City, OK, 73104 (405) 522-5399 Fax: (405) 525-0373

Web: http://www.EdProfiles.info

CALVIN HIGH SCHOOL (9-12)

CALVIN PUBLIC SCHOOLS

P.O. BOX 127, Calvin, OK 74531 Telephone: (405) 645-2411

32-I048-705

Community Characteristics

Community Group

About this District:

CALVIN Square Miles Covered by District: 155 Number of School Sites in District: 2

Telephone: (405) 645-2411 Post Office Box 127 Calvin, OK 74531-0127



County: HUGHES

Student Demographics Ethnic & Gender Makeup Based upon Fall Enrollment:	School	<u>District</u>	Community Group Average	State Average
Caucasian	47.9%	57.9%	47.9%	48.5%
Black	0.0%	2.2%	1.8%	8.5%
Asian	0.0%	0.0%	0.4%	2.4%
Hispanic	6.3%	6.2%	8.0%	17.7%
Native American	37.5%	27.0%	32.5%	13.1%
Two or More Races	8.3%	6.7%	9.2%	9.8%
Female	33.3%	41.0%	48.9%	48.7%
Male	66.7%	59.0%	51.1%	51.3%
Bilingual Students	0.0%	0.0%	4.8%	12.7%
Economically Disadvantaged Students	77.1%	83.1%	77.0%	60.2%
Average Property Valuation per Student	DNS	\$162,578	\$78,061	\$55,097

U.S. Census Data (American Community Survey 2014-2018 5-Year Estimate)

District Population	1,287	1,032	7,653
% of Population under 18	31.3%	23.7%	24.5%
% of Children under 18 Living in Married-Couple Household	74.4%	71.1%	65.4%
Average Household Income	\$58,929	\$58,663	\$70,262
Median Household Income	\$38,952	DNS	\$51,424
% of Population below Poverty	19.4%	17.2%	16.0%
Unemployment Rate	7.4%	6.1%	5.3%
Highest Educational Level for Adults Age 25+			
Without H.S. Diploma	13.6%	15.1%	12.2%
H.S. Diploma Only	36.5%	40.9%	31.3%
Some College Education but No Degree	21.3%	21.4%	23.6%
Associate's Degree	9.2%	7.5%	7.7%
Bachelor's Degree and Above	19.4%	15.1%	25.2%

Preparation, Motivation & Parental Support

KG-3rd Graders Receiving Reading Remediation	DNS	59.1%	41.3%	39.2%
Average Number of Days Absent per Student (based on 175 school days)	12.8	12.4	9.9	10.0
Mobility Rate (Incoming Students)	8.5%	8.0%	11.9%	10.1%
Student Suspension Ratio: (Higher number is better.)				
There was 1 suspension (of 10 days or less) for every students.	12.0	12.7	22.9	14.9
There was 1 suspension (of more than 10 days) for every students.	None	None	399.2	194.5
Parents Attending Parent/Teacher Conference	63%	83%	70%	73%
Patrons' Volunteer Hours per Student	0.8	0.7	3.2	2.7

CALVIN - CALVIN HIGH SCHOOL 32-I048-705

2018-19 School Educational Process

lassroom & Administration Characteristics			Community	
ussioon & functistation Characteristics	<u>School</u>	<u>District</u>	Group Average	State Avera
Fall Enrollment	48	178	153	1,298
Average Enrollment throughout the Year (ADM)	48	169	153	1,289
6 of Students Eligible for Free/Reduced Lunch	100.0%	100.0%	85.9%	62.8%
6 of Students Identified as Gifted/Talented	20.8%	10.7%	11.1%	13.6%
6 of Students as English Language Learners (ELL)	0.0%	0.0%	2.3%	8.2%
6 of Students in Special Education	37.5%	28.1%	24.1%	16.1%
Non-Special Ed. Teachers (Based on Full Time Equivalent, FTE):				
Number of Teachers	4.1	15.1	11.9	70.
Average Salary (w/ Fringe)	\$46,260	\$48,264	\$50,802	\$51,99
% of Teachers with Advanced Degree(s)	37.9%	21.7%	27.1%	25.19
Average Years of Experience	7.4	12.4	14.0	12.
pecial Education Teachers (FTE)	0.4	1.0	0.7	8.
Counselors (FTE)	0.3	0.6	0.3	3.
Other Certified Professional Staff (FTE)	0.3	0.7	0.7	6.
dministrators (FTE)	0.4	2.0	1.5	7.
eachers per Administrator	10.7	8.1	8.6	11.
verage Salary (w/ Fringe) per Administrative FTE	\$77,646	\$91,150	\$81,869	\$87,09
of Juniors & Seniors Taking Career-Tech Offered Courses of HS Graduates Completing Regents' College-Bound Curriculum verage HS Course Offerings by Site	95.7% 61.5%	95.7% 61.5%	65.8% 83.8%	47.89 82.89
6 of HS Graduates Completing Regents' College-Bound Curriculum	61.5%	61.5%	83.8%	82.89
· · · · · · · · · · · · · · · · · · ·				
Non-electives:				
Fine Arts	1	1.0	2.6	8.
Science	2	2.0	3.6	6.
Mathematics	4	4.0	3.6	5.
Computer Education	2	2.0	1.0	2.
Social Studies	5	5.0	5.0	6
English Language Arts (ELA)	4	4.0	4.2	5
World Languages	0	0.0	0.5	2
Electives Total Number of Courses Offered	11 29	11.0 29.0	10.4 30.8	17 53
ources of District Revenues (All Funds)				
District		61.4%	35.1%	39.49
ounty		1.7%	1.8%	2.59
tate Dedicated		10.4%	7.4%	7.19
tate Appropriated		9.6%	39.0%	40.49
ederal		16.9%	16.6%	10.69
stimated % of Bonding Capacity Utilized (Estimate of Needs)		42.1%	23.3%	63.7
istrict Expenditures (Bond Funds Excluded)				

	District		Community Group		State	
	%	\$/ADM	%	\$/ADM	%	\$/ADM
Instruction	48.4%	\$7,001	52.7%	\$6,500	54.6%	\$4,846
Instructional Support	2.4%	\$341	2.9%	\$354	3.8%	\$335
Student Support	5.4%	\$787	5.0%	\$620	7.2%	\$636
School Administration	3.9%	\$557	4.6%	\$569	5.8%	\$512
District Administration	7.4%	\$1,070	6.6%	\$811	2.8%	\$251
District Support	20.7%	\$2,998	17.9%	\$2,211	17.2%	\$1,530
Other	11.7%	\$1,696	10.4%	\$1,280	8.6%	\$766
Total		\$14,451		\$12,344		\$8,877
Debt Service in Addition to Above		\$0		\$447		\$1,084

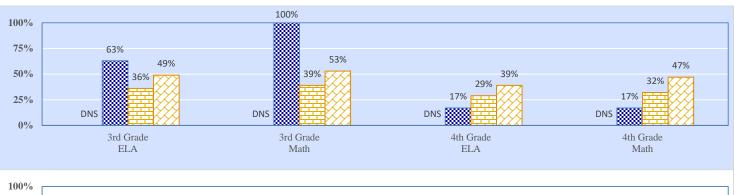
CALVIN - CALVIN HIGH SCHOOL 32-1048-705

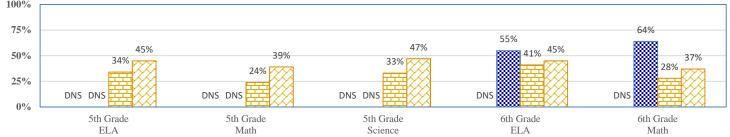
2018-19 Student Performance (Regular Education Students, Full Academic Year at This Site)

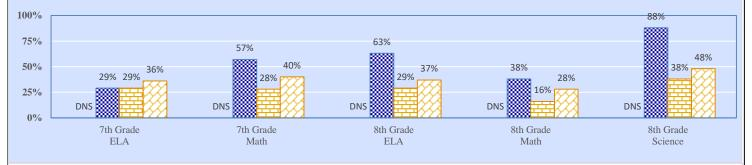


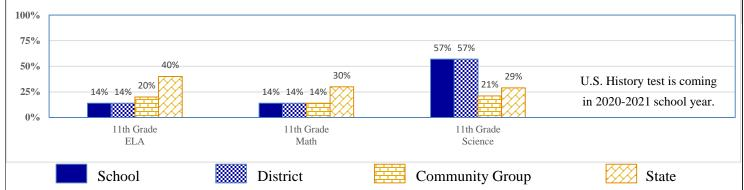
The state of Oklahoma adopted much higher performance standards in 2017. The test results are therefore not comparable to those from previous years.

% of Students Scoring Proficient and Above by Grade and Subject









Data Not Shown (DNS)

Possible Reasons: (1) Not Applicable (2) Data Protected by Privacy Laws

(3) No Valid Data to Complete Calculation

CALVIN - CALVIN HIGH SCHOOL 32-I048-705

2018-19 Student Performance (All Students)

