Office of Educational Quality and Accountability 840 Research Parkway, Suite 455, Oklahoma City, OK, 73104 (405) 522-5399 Fax: (405) 525-0373

Web: http://www.EdProfiles.info

PRAGUE HIGH SCHOOL (9-12)

PRAGUE PUBLIC SCHOOLS

3504 NBU, Prague, OK 74864 Telephone: (405) 567-2281

41-I103-705

Community Characteristics

Community Group

About this District:

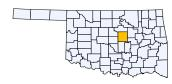
PRAGUE

Square Miles Covered by District: 140 Number of School Sites in District: 3

Telephone: (405) 567-4455

3504 NBU

PRAGUE, OK 74864



County: LINCOLN

Student Demographics Ethnic & Gender Makeup Based upon Fall Enrollment:	School	<u>District</u>	Community Group Average	State Average
Caucasian	66.4%	65.5%	62.0%	48.5%
Black	2.6%	1.9%	1.9%	8.5%
Asian	0.4%	0.3%	1.1%	2.4%
Hispanic	6.3%	6.5%	8.2%	17.7%
Native American	11.8%	9.4%	18.0%	13.1%
Two or More Races	12.5%	16.3%	8.8%	9.8%
Female	49.1%	49.1%	48.0%	48.7%
Male	50.9%	50.9%	52.0%	51.3%
Bilingual Students	1.1%	1.4%	3.7%	12.7%
Economically Disadvantaged Students	48.0%	53.6%	47.4%	60.2%
Average Property Valuation per Student	DNS	\$32,833	\$50,924	\$55,097

U.S. Census Data (American Community Survey 2014-2018 5-Year Estimate)

District Population	5,457	6,645	7,653
% of Population under 18	21.1%	25.0%	24.5%
% of Children under 18 Living in Married-Couple Household	71.5%	71.5%	65.4%
Average Household Income	\$66,260	\$74,960	\$70,262
Median Household Income	\$50,590	DNS	\$51,424
% of Population below Poverty	11.2%	10.8%	16.0%
Unemployment Rate	3.8%	4.4%	5.3%
Highest Educational Level for Adults Age 25+			
Without H.S. Diploma	15.8%	10.5%	12.2%
H.S. Diploma Only	35.8%	35.0%	31.3%
Some College Education but No Degree	23.6%	24.1%	23.6%
Associate's Degree	9.3%	7.6%	7.7%
Bachelor's Degree and Above	15.5%	22.7%	25.2%

Preparation, Motivation & Parental Support

KG-3rd Graders Receiving Reading Remediation	DNS	26.6%	31.2%	39.2%
Average Number of Days Absent per Student (based on 175 school days)	7.5	8.2	9.2	10.0
Mobility Rate (Incoming Students)	0.8%	6.4%	6.0%	10.1%
Student Suspension Ratio: (Higher number is better.)				
There was 1 suspension (of 10 days or less) for every students.	15.9	16.1	26.8	14.9
There was 1 suspension (of more than 10 days) for every students.	None	257.0	271.4	194.5
Parents Attending Parent/Teacher Conference	68%	69%	69%	73%
Patrons' Volunteer Hours per Student	0.5	0.5	1.9	2.7

PRAGUE - PRAGUE HIGH SCHOOL 41-I103-705

2018-19 School Educational Process

Classroom & Administration Characteristics			Community	
	School	District	Group Average	State Ave
Fall Enrollment	271	1,028	1,412	1,29
Average Enrollment throughout the Year (ADM)	263	1,034	1,405	1,28
% of Students Eligible for Free/Reduced Lunch	43.9%	52.5%	45.5%	62.89
% of Students Identified as Gifted/Talented	26.6%	11.6%	13.9%	13.69
% of Students as English Language Learners (ELL)	0.0%	0.0%	2.1%	8.29
6 of Students in Special Education	12.5%	12.5%	15.2%	16.19
Non-Special Ed. Teachers (Based on Full Time Equivalent, FTE):				
Number of Teachers	18.2	55.5	78.6	70
Average Salary (w/ Fringe)	\$50,050	\$49,518	\$50,543	\$51,99
% of Teachers with Advanced Degree(s)	14.2%	7.3%	22.2%	25.1
Average Years of Experience	16.1	14.1	13.8	12
pecial Education Teachers (FTE)	0.5	4.0	8.0	8
ounselors (FTE)	1.7	2.5	3.3	3
ther Certified Professional Staff (FTE)	2.2	5.6	5.6	6
dministrators (FTE)	1.0	3.8	7.4	7
eachers per Administrator	18.7	15.6	11.8	11
verage Salary (w/ Fringe) per Administrative FTE	\$88,128	\$94,891	\$86,963	\$87,0
gh School Curriculum (Only for HS with 12th Grade)				
of Juniors & Seniors Taking Career-Tech Offered Courses	74.5%	74.5%	52.8%	47.8
of HS Graduates Completing Regents' College-Bound Curriculum	94.6%	94.6%	83.5%	82.8
verage HS Course Offerings by Site	2 114/1	2,	55.575	
Non-electives:				
Fine Arts	5	5.0	11.0	8
Science	6	6.0	7.2	(
Mathematics	7	7.0	6.5	4
Computer Education	6	6.0	2.1	2
Social Studies	6	6.0	7.3	(
English Language Arts (ELA)	7	7.0	5.6	4
World Languages	2	2.0	2.5	2
Electives	11	11.0	17.9	17
Total Number of Courses Offered	50	50.0	60.1	5.
urces of District Revenues (All Funds)				
istrict		34.3%	40.2%	39.4
punty		4.0%	3.1%	2.5
ate Dedicated		9.6%	10.4%	7.1
tate Appropriated		46.0%	38.3%	40.4
deral		6.1%	8.0%	10.6
stimated % of Bonding Capacity Utilized (Estimate of Needs)		41.2%	42.4%	63.7
strict Expenditures (Bond Funds Excluded)				
		District	Community Group	State
		% \$/ADM	% \$/ADM	% \$/AD

	District		Community Group		State	
	%	\$/ADM	%	\$/ADM	%	\$/ADM
Instruction	60.1%	\$4,581	56.7%	\$4,714	54.6%	\$4,846
Instructional Support	2.3%	\$174	2.9%	\$242	3.8%	\$335
Student Support	5.0%	\$383	6.3%	\$521	7.2%	\$636
School Administration	6.1%	\$463	6.2%	\$514	5.8%	\$512
District Administration	2.8%	\$213	2.8%	\$236	2.8%	\$251
District Support	17.7%	\$1,346	17.1%	\$1,423	17.2%	\$1,530
Other	6.0%	\$457	7.9%	\$658	8.6%	\$766
Total	_	\$7,617		\$8,308		\$8,877
Debt Service in Addition to Above		\$520		\$697		\$1,084

Data Not Shown (DNS)

PRAGUE - PRAGUE HIGH SCHOOL 41-I103-705

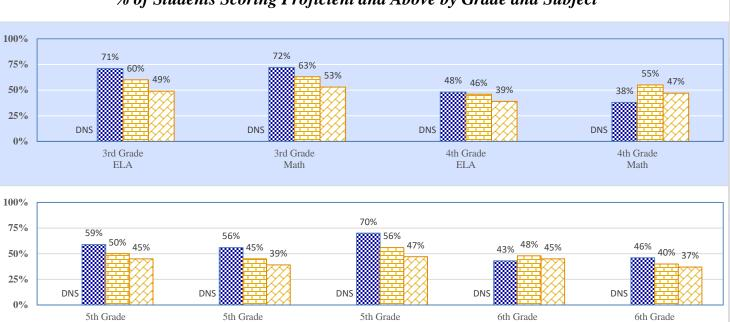
2018-19 Student Performance (Regular Education Students, Full Academic Year at This Site)

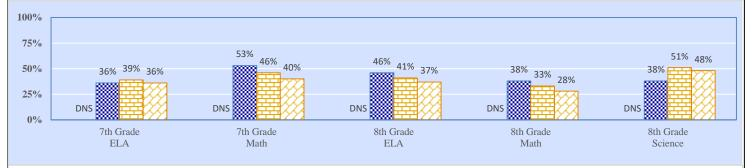


ELA

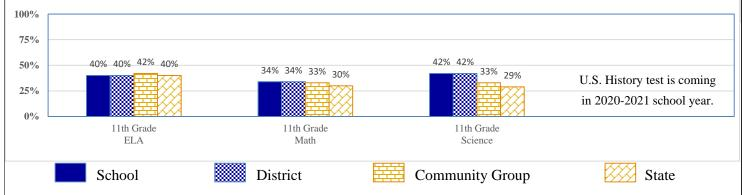
The state of Oklahoma adopted much higher performance standards in 2017. The test results are therefore not comparable to those from previous years.

% of Students Scoring Proficient and Above by Grade and Subject





Science



Data Not Shown (DNS)

Possible Reasons: (1) Not Applicable (2) Data Protected by Privacy Laws

Math

(3) No Valid Data to Complete Calculation

ELA

Math

PRAGUE - PRAGUE HIGH SCHOOL 41-I103-705

2018-19 Student Performance (All Students)

